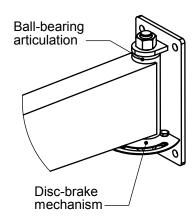
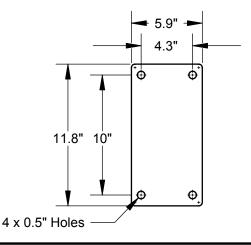
CUSTOMER: **CUSTOMER PO:** PROJECT: PROJECT NAME:

TAG:

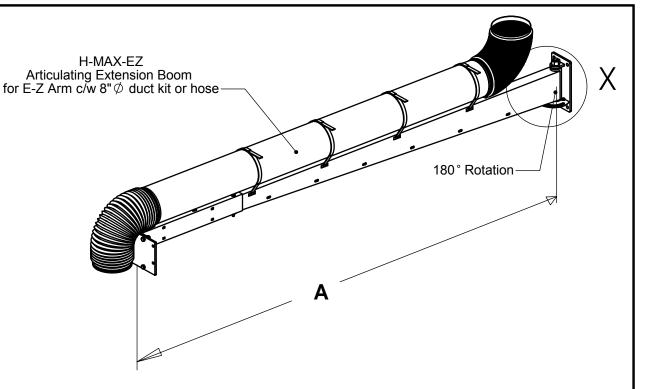
## **Detail X**



## **Wall Mounting Flange**



H-MAX	Α
H-MAX-EZ-1	2m (7')
H-MAX-EZ-2	3m (10')
H-MAX-EZ-3	4m (13')
H-MAX-EZ-1/D	2m (7')
H-MAX-EZ-2/D	3m (10')
H-MAX-EZ-3/D	4m (13')



- □ H-MAX-EZ-1: 2m (6.5') H-MAX Boom Kit for E-Z Arms c/w hose
- □ H-MAX-EZ-2: 3m (10') H-MAX Boom Kit for E-Z Arms c/w hose
- □ H-MAX-EZ-3: 4m (13') H-MAX Boom Kit for E-Z Arms c/w hose
- □ H-MAX-EZ-1/D: 2m (6.5') H-MAX Boom Kit for E-Z Arms c/w duct kit
- □ H-MAX-EZ-2/D: 3m (10') H-MAX Boom Kit for E-Z Arms c/w duct kit
- □ H-MAX-EZ-3/D: 4m (13') H-MAX Boom Kit for E-Z Arms c/w duct kit

## THE LOCAL EXHAUST & VENTILATION COMPANY

www.LEV-CO.com

Sales @LEV-CO.com

North America: Phone: 888.862.5356, Fax: 8668409923

The device depicted and described hereon embodies proprietary information owned by the manufacturer. All design, manufacturing, reproduction, sales and patent rights regarding this device or drawing reserved except where explicit right is guaranteed in writing. We reserve the right to make design changes.

Drawn by:			
	Adrian Pop		
Date:	11/04/2006		
Scale:	NTS		
Weight:	0.00		

Title: H-MAX-EZ Articulating Extension Boom for E-Z Arm c/w 8" ∅ duct kit or hose Specification Drawing



Drawing No.: S-32564-00 File Name:

Material: -Sheet: 1/1