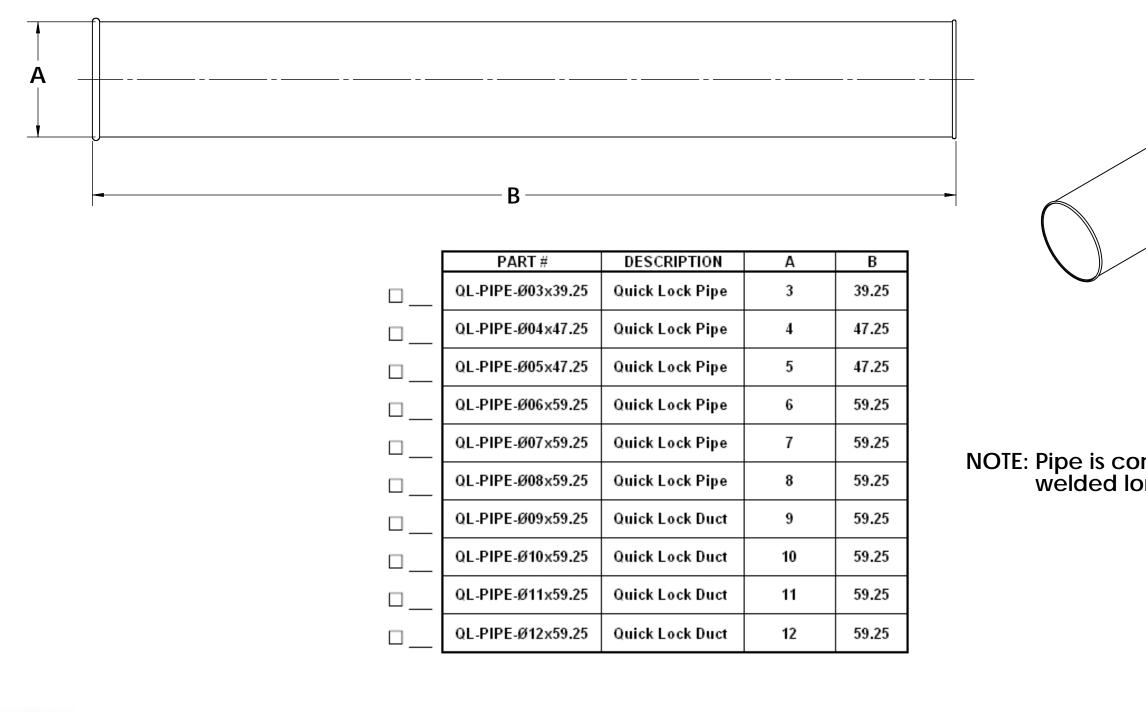
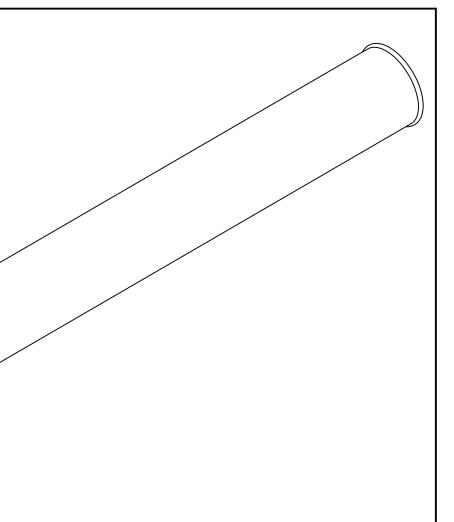
QUICK LOCK PIPES



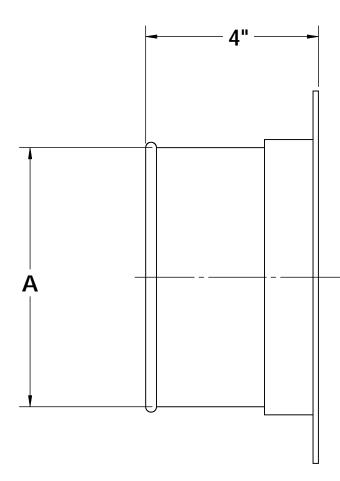


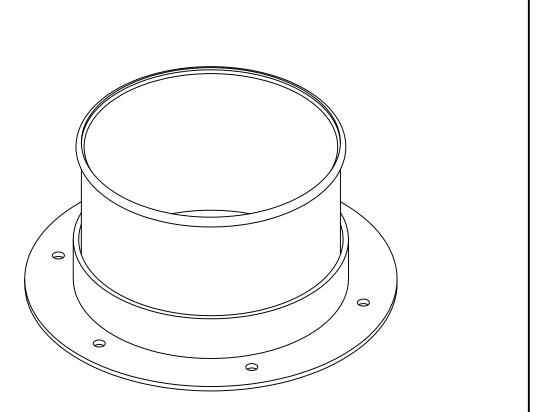


NOTE: Pipe is constructed in various materials with a welded longitudinal seam.

Quick Lock Flange Adapter

PART #	DESCRIPTION	DIMENSIONS	А
QL-FLADP-Ø03x4	Quick Lock Flange Adapter	Ø3x4"	3
QL-FLADP-Ø04×4	Quick Lock Flange Adapter	Ø4x4"	4
QL-FLADP-Ø05x4	Quick Lock Flange Adapter	Ø5x4"	5
QL-FLADP-Ø06x4	Quick Lock Flange Adapter	Ø6x4"	6
QL-FLADP-Ø07×4	Quick Lock Flange Adapter	Ø7x4"	7
QL-FLADP-Ø08×4	Quick Lock Flange Adapter	Ø8x4"	8
QL-FLADP-Ø09×4	Quick Lock Flange Adapter	Ø9x4"	9
QL-FLADP-Ø10x4	Quick Lock Flange Adapter	Ø10x4"	10
QL-FLADP-Ø11×4	Quick Lock Flange Adapter	Ø11x4"	11
QL-FLDAP-Ø12x4	Quick Lock Flange Adapter	Ø12x4"	12

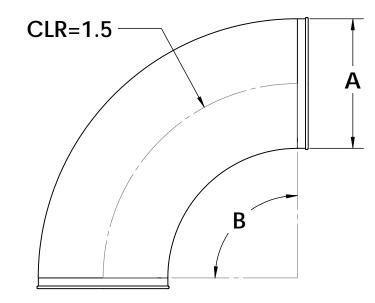


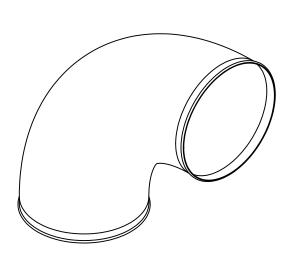


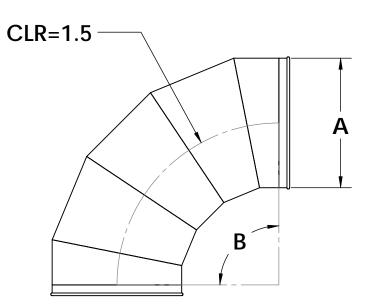
NOTE: - Flat flange blank if hole pattern is not provided - Please specify hole pattern



PRESS FORMED ELBOW







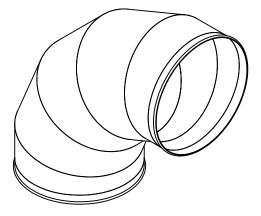
PART #	DESCRIPTION	А	B
QL-ELB-Ø03x45°	Quick Lock Elbow @ 45" - 1.5 CLR	3	45°
QL-ELB-Ø04×45°	Quick Lock Elbow @ 45" - 1.5 CLR	4	45°
QL-ELB-Ø05x45°	Quick Lock Elbow @ 45° - 1.5 CLR	5	45°
QL-ELB-Ø06x45°	Quick Lock Elbow @ 45° - 1.5 CLR	6	45°
QL-ELB-Ø07×45°	Quick Lock Elbow @ 45° - 1.5 CLR	7	45°
QL-ELB-Ø08x45°	Quick Lock Elbow @ 45" - 1.5 CLR	8	45°
QL-ELB-Ø09x45°	Quick Lock Elbow @ 45" - 1.5 CLR	9	45°
QL-ELB-Ø10x45°	Quick Lock Elbow @ 45° - 1.5 CLR	10	45°
QL-ELB-Ø11×45°	Quick Lock Elbow @ 45° - 1.5 CLR	11	45°
QL-ELB-Ø12×45°	Quick Lock Elbow @ 45° - 1.5 CLR	12	45°

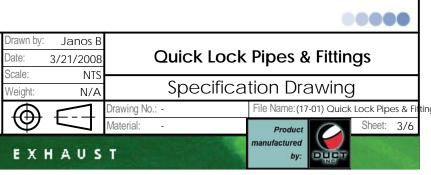
PART #	DESCRIPTION	А	в
QL-ELB-Ø03×90°	Quick Lock Elbow @ 90° - 1.5 CLR	3	90°
QL-ELB-Ø04×90°	Quick Lock Elbow @ 90° - 1.5 CLR	4	90°
QL-ELB-Ø05×90°	Quick Lock Elbow @ 90° - 1.5 CLR	5	90°
QL-ELB-Ø06×90°	Quick Lock Elbow @ 90° - 1.5 CLR	6	90°
QL-ELB-Ø07×90°	Quick Lock Elbow @ 90° - 1.5 CLR	7	90°
QL-ELB-Ø08×90°	Quick Lock Elbow @ 90° - 1.5 CLR	8	90°
QL-ELB-Ø09×90°	Quick Lock Elbow @ 90° - 1.5 CLR	9	90°
QL-ELB-Ø10×90°	Quick Lock Elbow @ 90° - 1.5 CLR	10	90°
QL-ELB-Ø11×90°	Quick Lock Elbow @ 90° - 1.5 CLR	11	90°
QL-ELB-Ø12×90°	Quick Lock Elbovv @ 90° - 1.5 CLR	12	90°

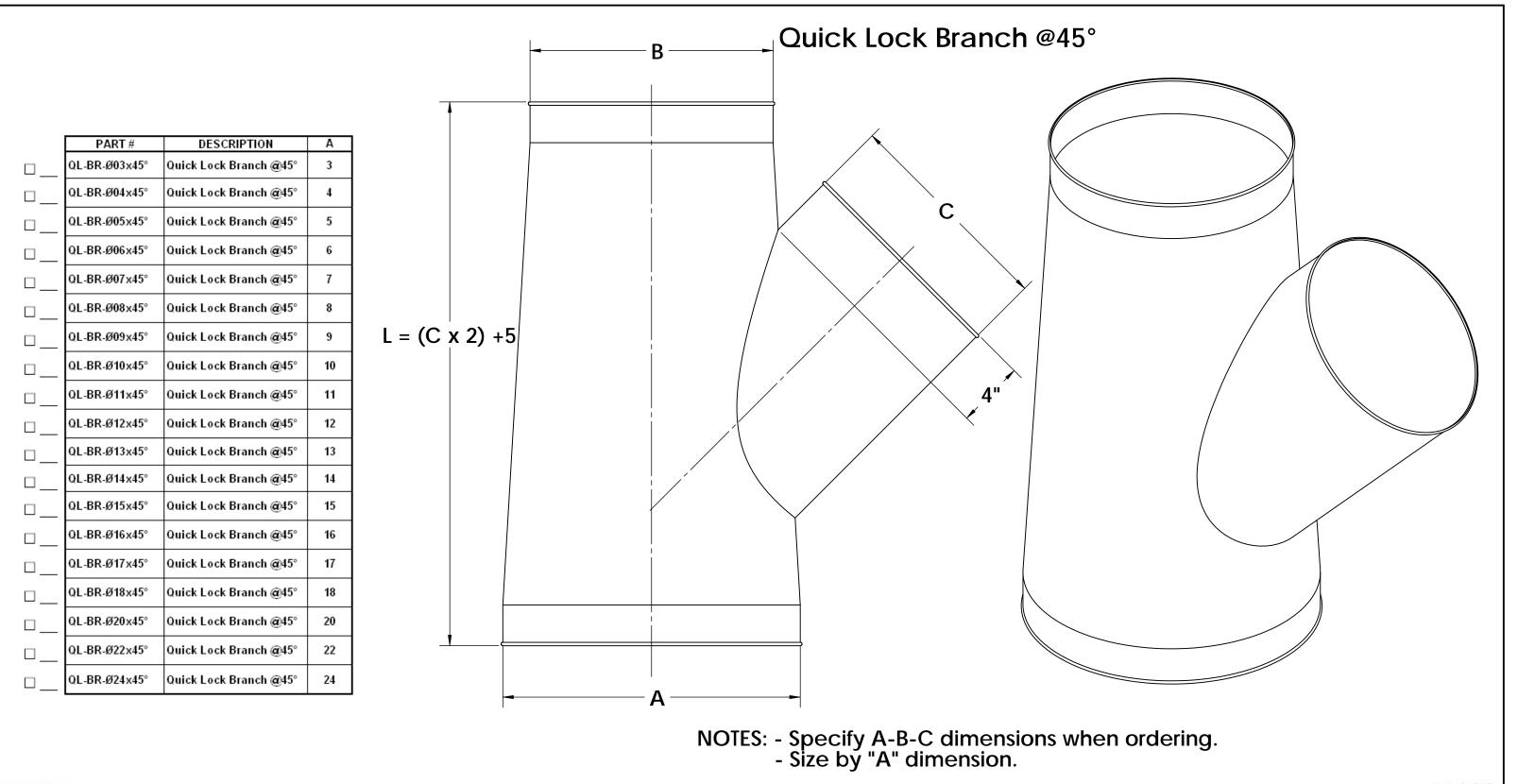
PART #	DESCRIPTION	А	в	PART #	DESCRIPTION	А	в
QL-ELB-Ø03×45°	Quick Lock Elbow @ 45° - 1.5 CLR	3	45°	QL-ELB-Ø03×90°	Quick Lock Elbow @ 90° - 1.5 CLR	3	90°
QL-ELB-Ø04×45°	Quick Lock Elbow @ 45" - 1.5 CLR	4	45°	QL-ELB-Ø04×90°	Quick Lock Elbow @ 90° - 1.5 CLR	4	90°
QL-ELB-Ø05×45°	Quick Lock Elbow @ 45° - 1.5 CLR	5	45°	QL-ELB-Ø05×90°	Quick Lock Elbow @ 90° - 1.5 CLR	5	90°
QL-ELB-Ø06x45°	Quick Lock Elbow @ 45° - 1.5 CLR	6	45°	QL-ELB-Ø06×90°	Quick Lock Elbow @ 90° - 1.5 CLR	6	90°
QL-ELB-Ø07×45°	Quick Lock Elbow @ 45° - 1.5 CLR	7	45°	QL-ELB-Ø07×90°	Quick Lock Elbow @ 90° - 1.5 CLR	7	90°
QL-ELB-Ø08x45°	Quick Lock Elbow @ 45° - 1.5 CLR	8	45°	QL-ELB-Ø08×90°	Quick Lock Elbow @ 90° - 1.5 CLR	8	90°
QL-ELB-Ø09x45°	Quick Lock Elbow @ 45° - 1.5 CLR	9	45°	QL-ELB-Ø09×90°	Quick Lock Elbow @ 90° - 1.5 CLR	9	90°
QL-ELB-Ø10x45°	Quick Lock Elbow @ 45° - 1.5 CLR	10	45°	QL-ELB-Ø10×90°	Quick Lock Elbow @ 90° - 1.5 CLR	10	90°
QL-ELB-Ø11×45°	Quick Lock Elbow @ 45° - 1.5 CLR	11	45°	QL-ELB-Ø11×90°	Quick Lock Elbow @ 90° - 1.5 CLR	11	90°
QL-ELB-Ø12×45°	Quick Lock Elbow @ 45" - 1.5 CLR	12	45°	QL-ELB-Ø12×90°	Quick Lock Elbow @ 90° - 1.5 CLR	12	90°

00000			
CUSTOMER: CUSTOMER P.O.:			The device depicted and described hereon embodies proprietary information owned by
PROJECT:	> www.lev-co.com • 1.888.862.5356	AVCO	the manufacturer. All design, manufacturing, reproduction, sales and patent rights
ENGINEER:	> www.lev-co.com • 1.888.862.5356		regarding this device or drawing reserved
SALES REP.:	and the second se		except where explicit right is guaranteed in writing. We reserve the right to make design
IDENTIFICATION / TAGGING:			changes.
	DUST COLLECTION + FUME EXTRACTION + OIL N	AIST FILTR	ATION . VEHICLE

SEGMENTED ELBOW

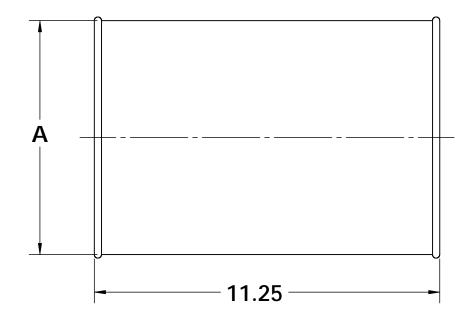









Quick Lock Slip Joint



PART #	DESCRIPTION	Α
QL-SLJNT-Ø03×11.25	Quick Lock Slip Joint	3
QL-SLJNT-Ø04×11.25	Quick Lock Slip Joint	4
QL-SLJNT-Ø05×11.25	Quick Lock Slip Joint	5
QL-SLJNT-Ø06×11.25	Quick Lock Slip Joint	6
QL-SLJNT-Ø07×11.25	Quick Lock Slip Joint	7
QL-SLJNT-Ø08×11.25	Quick Lock Slip Joint	8
QL-SLJNT-Ø09×11.25	Quick Lock Slip Joint	9
QL-SLJNT-Ø10×11.25	Quick Lock Slip Joint	10
QL-SLJNT-Ø11×11.25	Quick Lock Slip Joint	11
QL-SLJNT-Ø12x11.25	Quick Lock Slip Joint	12

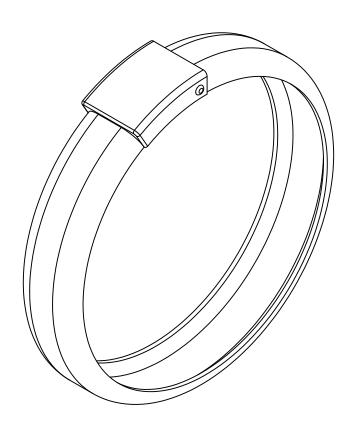






Quick Lock Standard Clamp

	PART #	DESCRIPTION	DIAMETER INCHES
	QL-STDCL-Ø03	Standard Quick Lock Clamp	3
	QL-STDCL-Ø04	Standard Quick Lock Clamp	4
	QL-STDCL-Ø05	Standard Quick Lock Clamp	5
	QL-STDCL-Ø06	Standard Quick Lock Clamp	6
	QL-STDCL-Ø07	Standard Quick Lock Clamp	7
	QL-STDCL-Ø08	Standard Quick Lock Clamp	8
	QL-STDCL-Ø09	Standard Quick Lock Clamp	9
	QL-STDCL-Ø10	Standard Quick Lock Clamp	10
	QL-STDCL-Ø11	Standard Quick Lock Clamp	11
\Box	QL-STDCL-Ø12	Standard Quick Lock Clamp	12



NOTES: - Clamps are constructed in various materials and come complete with locking pin. - Gasket material surrounds inside of clamp for secure connection.

- Alternative seals are available.

