## SPECIFICATIONS:

CONSTRUCTION: 16 and 14 Gauge steel cabinet finished with a 2part chemical and oil resistant paint. Includes side access panel to motor, removable endcaps for easy access to filters, (2) hoppers with a 7.88 diameter outlet, (2) 10' E-Z Arms, and a direct driven, ball bearing, BI blower w/4-way adjustable airfoil blade exhaust grille. Motor wired to junction box outside unit. Motor starters/disconnects not included.

WEIGHT: 580 lbs. SHIP WT: 815 lbs.

AIRFLOW: 2000 CFM w/arms or Optional 8" inlets

1800 CFM w/external HEPA/AD

NOISE: 82 dBA / 78 with silencer

ELECTRICAL: ☐ 3 HP 208-230/460/575/3/60, 9.2-8.0/4/3 amps, std.

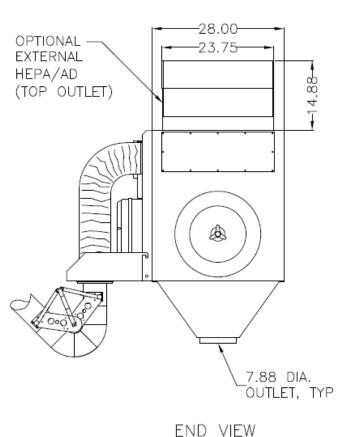
 $\square$  3 HP 220/380/440/3/50, 8.4/4.7/4.2 amps, std.

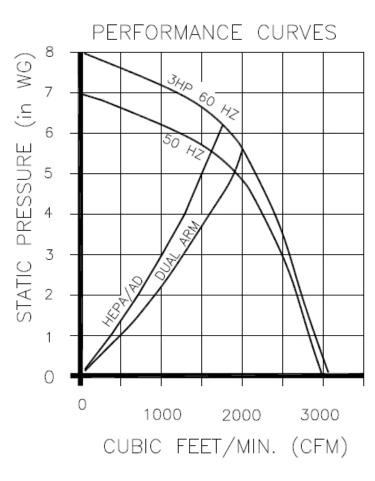
FIRE SUPPRESSION: Equipment provided by others.

MAIN FILTERS: (4) 150 ft2 CLEAN 2 cartridges, std. (4) 75 ft<sup>2</sup> Fiber Dust cartridges, opt. (4) Spunbond cartridges, opt. OTHER OPTIONS: Pressure gauge kit indicates filter changes Dual 14 ft. E-Z Arms ☐ Duct connection, 8" inlets in place of E-Z Arms™ Silencer ☐ External AD External HEPA Light Kit

SPECIAL NOTES: Compressed air filter provided by others.

\* AFS FILTER EFFICIENCIES BASED ON ASHRAE 52-76 TEST METHOD





SIDE VIEW 00000

-23.81

-12.75<del>-</del>

TYP

SEE NOTE #2

BOX

JUNCTION

LIGHT

(OPT.)

KIT BOX

TOP VIEW

-77.00-

-24.00-

**−**15.75<del> •</del>

05

OUTLET

(BLOCKED OFF

WHEN EXT.

HEPA/AD

USED) >

2.09

CONTROL

BOX, NEMA 4

COMPRESSED AIR

FITTING, 3/8" FPT

CUSTOMER: CUSTOMER P.O.: PROJECT: ENGINEER: SALES REP. DENTIFICATION / TAGGING:

> www.lev-co.com • 1.888.862.5356

28.00

lev-co

The device depicted and described hereon embodies proprietary information owned by the manufacturer. All design, manufacturing, reproduction, sales and patent rights regarding this device or drawing reserved except where explicit right is guaranteed in writing. We reserve the right to make design changes.

rawn by: JANOS-E 3/22/2008 N/A

07-04 HC-4

Specification Drawing File Name: (07-04) HC-4 - SD





Product manufactured by: Airflow SYSTEMS INC.

DUST COLLECTION . FUME EXTRACTION . OIL MIST FILTRATION . VEHICLE EXHAUST

07-04

00000

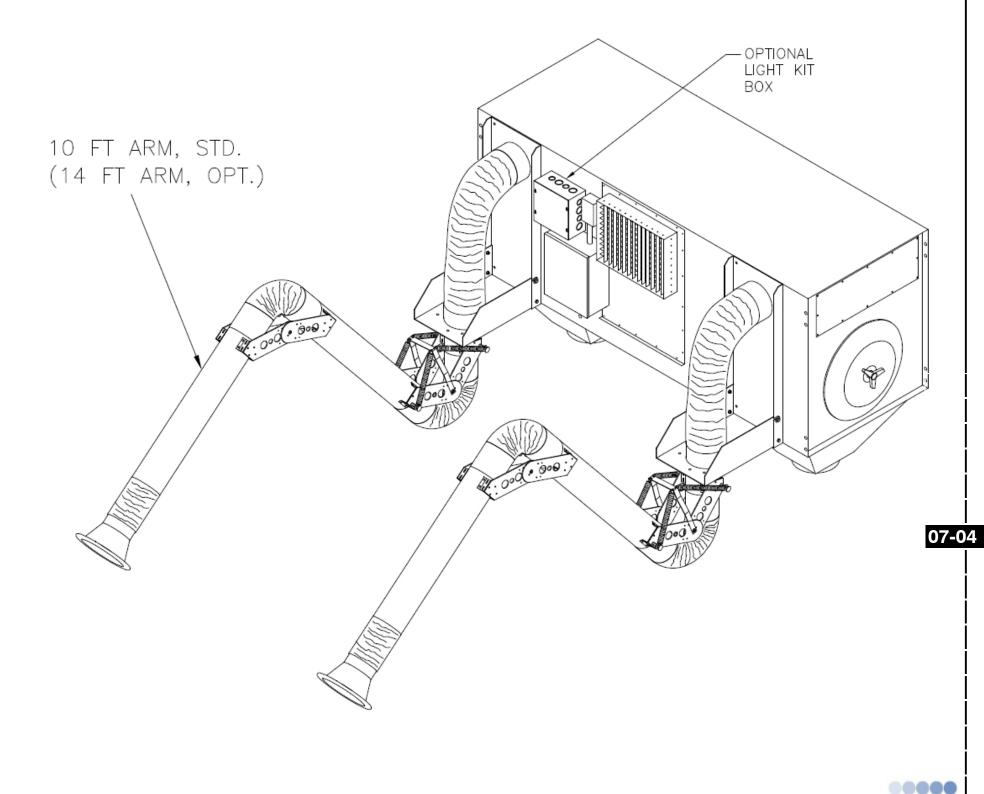
Sheet: 1/2


## **MODELS & OPTIONS**

Part #

Main System / Part Horizontal cartridge collector w/(4) Clean 2 filter cartridges (2)10' E-Z HC-4- EZ-ARMS-1 Arms and Auto-Clean Off-Line Vibra-Pulse filter cleaning system and a 3 HP TEFC Motor 230-460/3/60 Hz Horizontal cartridge collector w/(4) Clean 2 filter cartridges (2)10' E-Z ☐ HC-4-EZ-ARMS-2 Arms and Auto-Clean Off-Line Vibra-Pulse filter cleaning system and a 3 HP TEFC Motor 575-600/3/60 Hz Horizontal cartridge collector w/(4) Clean 2 filter cartridges (2) 10' Flexi-I ☐ HC-4-FLEXI-1 Arms and Auto-Clean Off-Line Vibra-Pulse filter cleaning system and a 3 HP TEFC Motor 230-460/3/60 Hz Horizontal cartridge collector w/(4) Clean 2 filter cartridges (2) 10' Flexi-I ☐ HC-4- FLEXI-2 Arms and Auto-Clean Off-Line Vibra-Pulse filter cleaning system and a 3 HP TEFC Motor 575/3/60 Hz Horizontal cartridge collector w/(4) Clean 2 filter cartridges, Auto-Clean HC-4-DUCTED-1 Off-Line Vibra-Pulse filter cleaning system and a 3 HP TEFC Motor 230/460/3/60 Hz. Unit comes c/w 2 duct connections. Horizontal cartridge collector w/(4) Clean 2 filter cartridges, Auto-Clean HC-4-DUCTED-2 Off-Line Vibra-Pulse filter cleaning system and a 3 HP TEFC Motor 575/3/60 Hz. Unit comes c/w 2 duct connections. Filter Options (when ordering main unit) HC-4-HEPA External HEPA Preventative Maintenance Pressure Gauges, etc. (when ordering main unit) HC-4-PG-10 0-10" magnahelic pressure gauge, approximately 5" diameter size. Surface mounted. **Sound Attenuation** HC-4-S-EXT Exhaust Silencer Option for Standard HC-4 Unit Misc. Options (when ordering main unit) ☐ HC-4-7E14 (2) 7" E-Z ARM 14' Long Option for Standard HC-4 Unit Replacement filters - (Quantity discounts available upon request) 7FR02020 Generic Flame Retardant Cartridge Filter made of 80/20% Cell/Poly Installation Option & Accessories HC-4-DRUMLID Drum Lid, 55 Gallon Option for Standard HC-4 Unit HC-4-RA Remote Arm Kit Option for Standard HC-4 Unit HC-4-BRACKET Mounting Bracket Option for Standard HC-4 Unit

Description





00000

IDENTIFICATION / TAGGING:

> www.lev-co.com • 1.888.862.5356



The device depicted and described hereon embodies proprietary information owned by the manufacturer. All design, manufacturing, reproduction, sales and patent rights regarding this device or drawing reserved except where explicit right is guaranteed in writing. We reserve the right to make design changes.

rawn by: JANOS-E 3/22/2008 N/A

07-04 HC-4

Specification Drawing





File Name: (07-04) HC-4 - SD

