CONSTRUCTION: 12/14/16 Gauge steel cabinet finished with Powder-Coat Finish.

Includes a 5 gallon external dust drawer, removable end cap for easy access to filter, removable panel for easy access to direct drive motor/blower, 25' 12 Ga, power cord, and on-off switch. Motor wired to junction box outside unit for 3 phase option. Acoustical lining standard in blower compartment, Vibra-Pulse cleaning standard,

WEIGHT: 200 lbs.

AIRFLOW: 600 CFM with std. 1 HP motor 800 CFM with opt. 1.5 HP motor

NOISE: 71 dBA

ELECTRICAL; 1 HP 115 /1/60, 12 amps, std.

1.5 HP 115/220/1/60, 15/7.9-7.5 amps, opt,
1.5 HP 230/460/3/60, 4.9-4.6/2.3 amps, opt.

FIRE SUPPRESSION: Equipment provided by others.

SPECIAL NOTES: Compressed air filter provided by others.

SPECIFICATIONS:

MAIN FILTERS: (1) CLEAN-2 Filter cartridge, 16"Dx12", Std.

(1) Cartridge, FIBERDUST, Opt.

☐ (1) Cartridge, Spark Resistant, Opt.
☐ (1) Cartridge, Spunbond - HO, Opt.

(1) Cartridge, CleanPlus double treated

fire retardent, Opt.

HEPA OPTIONS: (1) External HEPA filter, 99,97%

AD OPTION: (1) External adsorber, 25 lb. capacity

OTHER OPTIONS: Pressure gauge klt Indicates filter changes

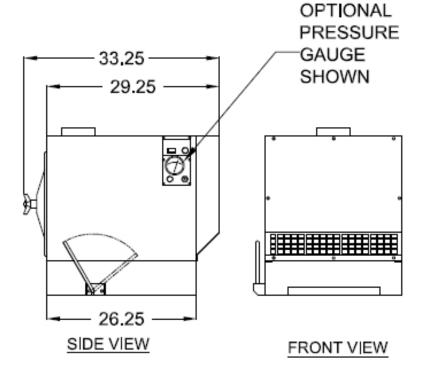
Hopper option, 10 Gallon
Auto Clean, (w/Hopper opt.)

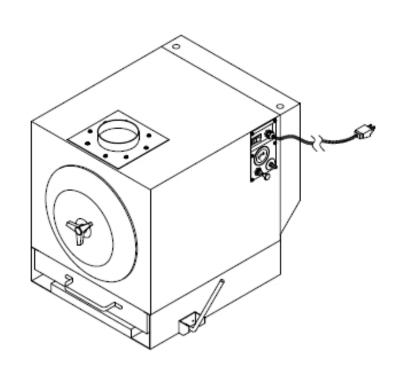
Regulator

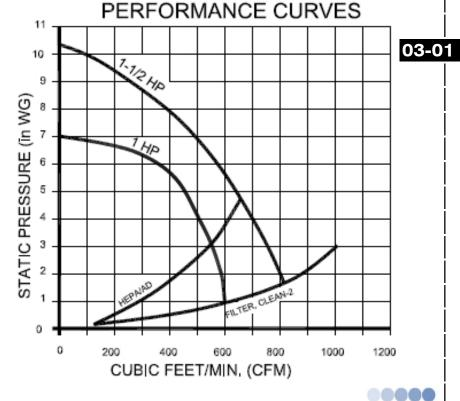
Silencer (Adds 3" to depth of unit)

* AFS FILTER EFFICIENCIES BASED ON ASHRAE 52-76 TEST METHOD

TOP VIEW







CUSTOMER:
CUSTOMER P.O.:
PROJECT:
ENGINEER:
SALES REP.:

INLET

> www.lev-co.com • 1.888.862.5356

lev-co

The device depicted and described hereon embodies proprietary information owned by the manufacturer. All design, manufacturing, reproduction, sales and patent rights regarding this device or drawing reserved except where explicit right is guaranteed in writing. We reserve the right to make design changes.

Drawn by:	Janos-B
Date:	3/31/2011
Scale:	NTS
Weight:	N/A

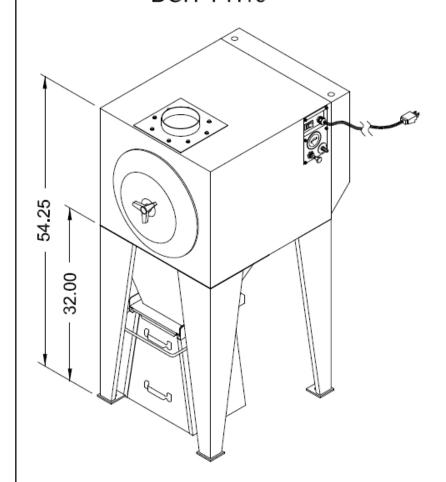
03-01DCH-1 c/w External Tray or Hopper Specification Drawing

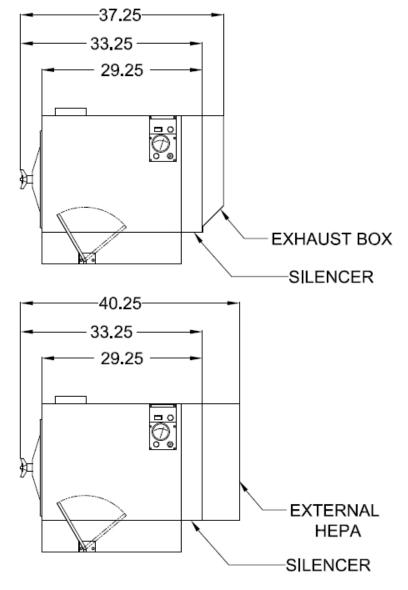
Drawi Mater

| Drawing No.: - | File Name: (03-01) DCH-1 - SD | Sheet: 1/2

HOPPER OPTION AND EXTERNAL HEPA/SILENCER **OPTION**

DCH-1-H10





MODELS & OPTIONS:					
	Part #	Description			
	Main System / Part				
	DCH-1	Cartridge collector with 1 Clean 2® cartridge filter with 150 ft2 media, manual Vibra-Pulse® cleaning system 1HP 115/230/1/60 TEFC motor at 12/6 amps, 6" collar on top. Includes removable external dust tray.			
	DCH-1-H10	Cartridge collector with (1) CLEAN-2 cartridge filter (150 sq. ft. of media), manual VIBRA-PULSE filter cleaning system, a 1 HP TEFC motor, 115/230/1/60Hz (12/6 amps), 6" dia. inlet collar on top, hopper with stand, and 10 gallon dust container.			
	Fan / Motor Upgrades or Options (when ordering main unit)				
	<u> </u>				
	DCH-1-HP-1	1.5 Hp TEFC motor, 115/230/1/60 Hz, High Pressure Option for Standard DCH-1 Unit			
	DCH-1-HP-3	1.5 Hp TEFC motor,208-230/460/575/3/60 Hz, High Pressure Option for Standard DCH-1 Unit			
	Filter Options (when ordering main unit)				
	DCH-1-AD	Internal AD Option for Standard DCH-1 Unit. Order Charcoal separately.			
	DCH-1-EXAD	External Adsorber Module Option for Standard DCH-1 Unit. Order Charcoal separately.			
	DCH-1-EXDOP	External 95% DOP Filter Option for Standard DCH-1 Unit			
	DCH-1-EXHE	External 99.97% HEPA Filter Option for Standard DCH-1 Unit			
	DCH-1-FD	Fiber dust Filters Option for Standard DCH-1 Unit			
	DCH-1-UCP	ULTRACLEAN-PLUS Cartridge Filters Option for Standard DCH-1 Unit			
	Preventative Maintena	ance Pressure Gauges, etc. (when ordering main unit)			
	DCH-1-PG-10	0-10" magna-helic pressure gauge, approximately 5" diameter size. Surface mounted.			
	Misc. Options				
	DCH-1-CASTERS	8" Fixed-front, 5" Swivel-rear Casters Option for Standard DCH-1 Unit			
	DCH-1-CASTERS W/H10	Adds (2) 2.5" Swivel Casters & (2) 2.5" Fixed Casters Option for Standard DCH-1 Unit			
	DCH-2-HYD-045	Hydro-filter designed to help eliminate sparks. C/w 45 gallon drum, easy to remove lid, water level gauge, and all required ductwork			
	OM-019/160	Standing Flange for mounting Flexi-I Arms on DCH/PCH units			
	DCH-1-EXPVENT	Explosion Vent door for single cartridge collectors. (PCH-1, ALH-1, DCH-1, DTH-1,DS-1 & Mini-Pac.			
	Sound Attenuation DCH-1-S-EXT	External Silencer Option for Standard DCH-1 Unit			
	Fan, Light & Other Elec	ctrical Accessories			
	DCH-1-AP-1	Off line Auto Pulse, 1 Phase Option for Standard DCH-1 Unit			
	DCH-1-AP-3	Off line Auto Pulse, 3 Phase Option for Standard DCH-1 Unit			
	JSPH-154421-00	Manual Starter inside a NEMA 12 Enclosure with a Rotary knob on the front to turn the DCH-1 On & Off			
	Retro-Fit Parts				
	2KT51733	External HEPA Retrofit Kit for PCH-1, PCH-2, DCH-1, DCH-2, DTH-800, DTH-1700			
	2KT51734	External AD Retrofit Kit for PCH-1, PCH-2, DCH-1, DCH-2, DTH-800, DTH-1700. Charcoal not Included. Please order charcoal separatelly.			
	20101104	External HEPA & AD Retrofit Kit for PCH-1, PCH-2, DCH-1, DCH-2, DTH-800, DTH-1700. Charcoal not			

00000 CUSTOMER: CUSTOMER P.O.: PROJECT: ENGINEER: SALES REP. IDENTIFICATION / TAGGING:

> www.lev-co.com • 1.888.862.5356



2KT51739 2KT51768

The device depicted and described hereon embodies proprietary information owned by the manufacturer. All design, manufacturing, reproduction, sales and patent rights regarding this device or drawing reserved except where explicit right is guaranteed in writing. We reserve the right to make design changes.

included. Please order charcoal separatelly.



External Silencer Retrofit Kit for PCH-1, PCH-2, DCH-1, DCH-2, DTH-800, DTH-1700

03-01 DCH-1 c/w External Tray or Hopper

00000

Sheet: 2/2

Specification L		tion Drawing
	Drawing No.: -	File Name: (03-01) DCH-1 - SD